

TRUE MANUFACTURING CO., INC.

2001 East Terra Lane • O'Fallon, Missouri 63366-4434 • (636)240-2400 Fax (636)272-2408 • Toll Free (800)325-6152 • Intl Fax# (001)636-272-7546 Parts Dept. (800)424-TRUE • Parts Dept. Fax# (636)272-9471 • www.truemfg.com

Project Nar	AIA#	
Location: _		
Item #:	Qty:	SIS #
Model #:		

Model:

TDB-24-48-1-G-1-HC-LD

Underbar Refrigeration:

Combination Solid/Glass Swing Door 24" Back Bar/Direct Draw Beer Dispenser with LED Lighting & Hydrocarbon Refrigerant



TDB-24-48-1-G-1-HC-LD

- True's back bar/direct draw combination coolers are designed with enduring quality and value. Our commitment to using the highest quality materials and oversized refrigeration assures colder product temperatures and years of trouble free service.
- Oversized, factory balanced, refrigeration system holds 33°F to 38°F (.5°C to 3.3°C).
- Exterior heavy duty, wear resistant laminated black vinyl front and sides. Matching black aluminum back. All stainless steel counter top.
- Interior Stainless steel floor with 1/2" (13 mm) reinforced lip and heavy gauge galvanized steel walls. NSF-7 approved for packaged or bottled product.
- 3" (77 mm) diameter stainless steel insulated beer column. Cold air is channeled directly into beer column to reduce foaming and maximize draft beer profits.
- Positive seal doors.
- "Low-E", double pane thermal glass door assembly with extruded aluminum frames. The latest in energy efficient technology.
- LED interior lighting on glass door provides more even lighting throughout the cabinet. Safety shielded.
- Entire cabinet structure and solid door are foamed-in-place using a high density, polyurethane insulation that has zero ozone depletion potential (ODP) and zero global warming potential (GWP).


ROUGH-IN DATA

Specifications subject to change without notice. Chart dimensions rounded up to the nearest 1/8" (millimeters rounded up to next whole number).

		Capac	ity	Cabinet Dimensions (inches) (mm)					NEMA	Cord Length (total ft.)	Crated Weight (lbs.)		
Model	Doors	Cans	· -	Shelves	L	D†	H*	HP	Voltage	Amps		(total rt.)	(kg)
TDB-24-48-1-G-1-HC-LD	2	144	1	2	491/8	241/2	35%	1/5	115/60/1	2.1	5-15P	7	320
					1248	623	905	N/A		N/A		2.13	146

† Depth does not include 1¼" (32 mm) for door handle and 1" (26 mm) for rear bumpers.

* Height does not include 151/4" (388 mm) for draft arm.



Model:

TDB-24-48-1-G-1-HC-LD

Underbar Refrigeration:

Combination Solid/Glass Swing Door 24" Back Bar/Direct Draw Beer Dispenser with LED Lighting & Hydrocarbon Refrigerant



STANDARD FEATURES

DESIGN

 True's back bar/direct draw combination coolers are designed with enduring quality and value. Our commitment to using the highest quality materials and oversized refrigeration assures colder product temperatures and years of trouble free service.

REFRIGERATION SYSTEM

- Factory engineered, self-contained, capillary tube system using environmentally friendly R290 hydrocarbon refrigerant that has zero (0) ozone depletion potential (ODP), & three (3) global warming potential (GWP).
- High capacity, factory balanced refrigeration system that maintains cabinet temperatures of 33°F to 38°F (.5°C to 3.3°C) for the best in food preservation.
- State of the art, electronically commutated evaporator and condenser fan motors. ECM motors operate at higher peak efficiencies and move a more consistent volume of air which produces less heat, reduces energy consumption and provides greater motor reliability.
- Condensing unit accessed from behind front grill, slides out for easy cleaning and maintanance.

CABINET CONSTRUCTION

- Exterior heavy duty, wear resistant laminated black vinyl front and sides.
 Matching black aluminum back. All stainless steel counter top.
- Interior Stainless steel floor with ½"
 (13 mm) reinforced lip and heavy gauge galvanized steel walls.

- Door threshold protector prevents damage to cabinet from routine loading of product.
- Insulation entire cabinet structure and solid door are foamed-in-place using a high density, polyurethane insulation that has zero ozone depletion potential (ODP) and zero global warming potential (GWP).
- Welded, heavy duty steel frame rail, black powder coated for corrosion protection.
- 3" (77 mm) diameter stainless steel insulated beer column. Cold air is channeled directly into beer column to reduce foaming and maximize draft beer profits.

DOORS

- Solid door wear-resistant laminated black vinyl exterior with heavy gauge galvinized steel liner
- Glass door "Low-E", double pane thermal assembly with extruded aluminum frame.
 The latest in energy efficient technology.
- Solid door fitted with 12" (305 mm) long recessed handle that is foamed-in-place with a sheet metal interlock to ensure permanent attachment.
- Glass door fitted with 15" (381 mm) long extruded aluminum handle.
- · Positive seal doors.
- Magnetic door gaskets of one piece construction, removable without tools for ease of cleaning.
- · Door locks standard.

SHELVING

 Two (2) adjustable, heavy duty, black PVC coated wire shelves 17 ¾"L x 16 ¼"D (451 mm x 413 mm). Four (4) chrome plated shelf clips included per shelf. • Aluminum shelf support pilasters. Shelves are adjustable on ½" (13 mm) increments.

LIGHTING

 LED interior lighting on glass door provides more even lighting throughout the cabinet. Safety shielded.

MODEL FEATURES

- Evaporator is epoxy coated to eliminate the potential of corrosion.
- Designed to accommodate a variety of beer kegs.
- NSF/ANSI Standard 7 compliant for the storage and/or display of packaged or bottled product.

ELECTRICAL

 Unit completely pre-wired at factory and ready for final connection to a 115/60/1 phase, 15 amp dedicated outlet. Cord and plug set included.

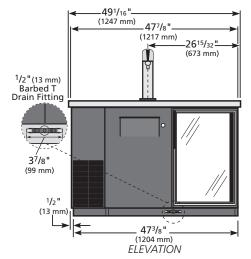


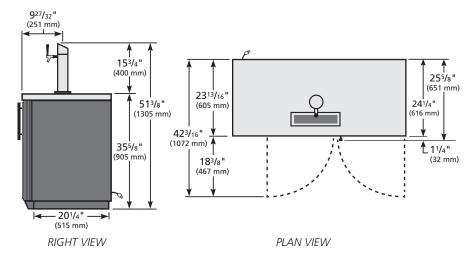
OPTIONAL FEATURES/ACCESSORIES

Upcharge and lead times may apply.

- ☐ 6" (153 mm) standard legs.
- \square 6" (153 mm) seismic/flanged legs.
- ☐ 2½" (64 mm) diameter castors.
- \square 4" (102 mm) diameter castors.
- ☐ Double headed draft standard.
- ☐ Two- or three-way manifold.
- ☐ Draft cap.

PLAN VIEW





WARRANTY

Three year warranty on all parts and labor and an additional 2 year warranty on compressor. (U.S.A. only) METRIC DIMENSIONS ROUNDED UP TO THE NEAREST WHOLE MILLIMETER

SPECIFICATIONS SUBJECT TO CHANGE WITHOUT NOTICE

KCL	Model	Elevation	Right	Plan	3D	Back
	TDB-24-48-1-G-1-HC-LD	TFSY07E	TFSY06S	TFSY07P	TFSY073	

TRUE MANUFACTURING CO., INC.